GRANDDUNMAN.COM.SG



GRAND DUNMAN

GRAND

CITY LIVING REIMAGINED

66

While The City Bustles, The River Trickles. Through The Lands And Under Bridges, Shaping Scapes Of Living For A Grand Beginning.

水岸擁福地 名門藏書香 新暉照德明 金玉傳世家






City Living Reimagined

Spanning across a locale that is tranquil, convenient, and close to the city, is one of the largest residential developments of the year: Grand Dunman. In a mere 2-min stroll, you can reach Dakota MRT station, making your home a rare gem closest to a train ride into the city.

The Park Connector Network extension means even cycling is an option for travels towards exciting locations such as Marina Bay Waterfront Promenade to East Coast Park and its future "Long Island". Overlooking the river and landed enclave, with sceneries of the city and the sea, are homes spread across 7 majestic towers with a spectacular view to behold. Over 40 exceptional facilities can be found within the development – thoughtfully designed for everyone.

Inspired by the significance of rivers shaping landscapes, this development alludes to a harmonious merger of the different scapes of a new city. This is a home where City Living has set a new standard. This is your home where City Living is Reimagined. Awe-Inspiring, One-Of-A-Kind Facilities.





POOL CLUBHOUSE & HYDRO MASSAGE POOL

Experience Gold-Class Living, The Epitome Of Luxury.





GRAND SERIES

NEW CITY LIVING.



OUE 4411111

A Journey Of Convenience. A Life Of Connectivity.

2-MIN WALK TO DAKOTA MRT

Being just a 2-min stroll away from Dakota MRT Station, your invaluable time is now preserved with excellent connectivity – 1 stop to Paya Lebar MRT, 2 stops to Stadium MRT, 4 stops to the CBD and 5 stops to Marina Bay Sands & Bugis.



-

PARK CONNECTOR AT YOUR DOORSTEP

Walk a path that sets you apart. Enjoy the exclusive ease of access to a park connector with a direct pathway to Marina Bay Sands and East Coast Park. Find new motivations for your daily jogs and active cycling.



NEIGHBOURS TO ECP, KPE & PIE

With ECP within a 5-min drive, the zenith of city living can be felt here. You'll also discover unparalleled convenience in travelling to iconic places like MBFC and Orchard in just a 7-min and 15-min drive respectively.

1391711



The Future Is Potential Capital Appreciation

KALLANG RIVER MASTER PLAN

Here to further enliven the vibrant location are upcoming facilities that are set to elevate sports, leisure, and community activities to the next level. Some of the plethora of amenities that await you include the Kallang Football Hub, Singapore Tennis Centre, Benaan Kapal Green, and the existing Passion Wave @ Marina Bay with its impressive water sports facilities. Luxuriate in an address of progress.





GREATER SOUTHERN WATERFRONT MASTER PLAN

Extending from Pasir Panjang to Marina East, expect this location to be transformed into a major getaway for ideal city living. This includes an array of retail and dining options, along with future parks and recreational nodes that overlook scenic waters. With the transformation of the Marina Bay Golf Course, envision exciting possibilities in the future development of the Bay East Area.

"LONG ISLAND" CONCEPT

Ringing true to being a location of the future, your home will reap the benefits of yet another redevelopment plan. A concept focusing on reclaiming land along the East Coast, it involves integrating the lively island life of leisure and recreation with coastal protection. This long-term plan aims to combat the rising sea levels while also providing homeowners with an exhilarating lifestyle that includes water sports and other beachside activities. Engage with nature, and be part of the bigger picture.



PAYA LEBAR-UBI COMMERCIAL PRECINCT

The Paya Lebar-Ubi Commercial Precinct is a valuable business prospect and a nexus location of mixed-use developments, connections to expressways, and major roads. It adds to the flourishing address of your esteemed home which further contributes towards employment and rental opportunities.







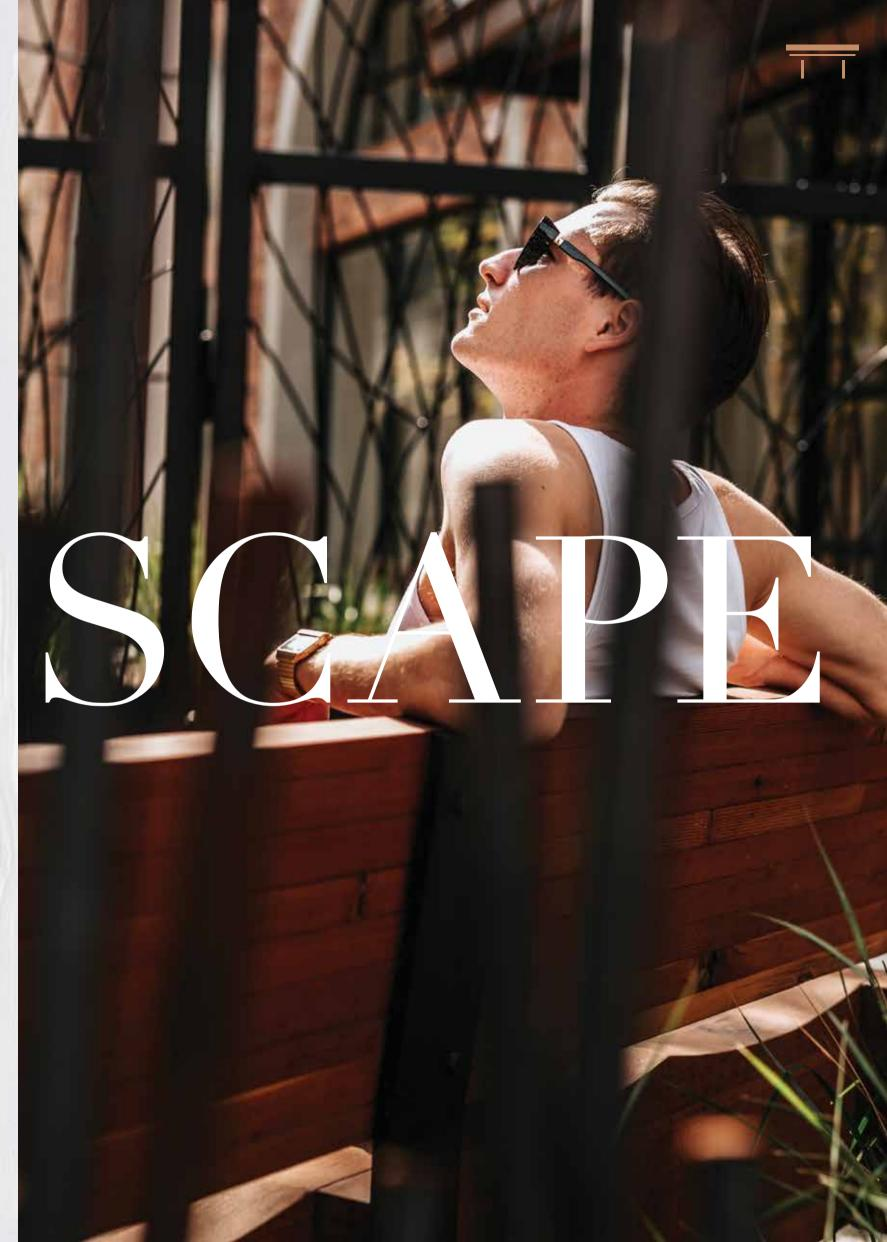
All travelling time is approximate only and taken from Grand Dunman to the respective destination.

(Within 1km)		
EtonHouse International School Broadrick	Ŕ	4-Min
Tanjong Katong Girls' School	X	6-Min
Chung Cheng High School (Main)	X	7-Min
Kong Hwa School	X	8-Min
Tanjong Katong Secondary School	べたたた	9-Min
Canadian International School Singapore	A	4-Min
(Tanjong Katong Campus)		
Tanjong Katong Primary School		5-Min
(Nearby)		
Dunman High School		5-Min
Haig Girls' School	A	5-Min
Geylang Methodist School (Primary)		7-Min
Geylang Methodist School (Secondary)	A	7-Min



PREFERENCES MAY CHANGE. THIRST FOR LIFE DOESN'T.











MARINA BAY FINANCIAL CENTRE, 7-MIN DRIVE

In The Midst Of

Good Company

Begin your days working in the busy city and end your nights in your home's tranquillity. Whether you choose to drive or take an MRT ride, your close proximity to major business hubs will help you keep up with the fast pace of city life. You're encased in a location of absolute convenience.









PAYA LEBAR CENTRAL, 6-MIN DRIVE



BUGIS, 9-MIN DRIVE



SUNTEC CITY, 7-MIN DRIVE





Be Spoilt For Choice,

From Breakfast To Supper.

· Louis an



HAWKER FOOD DELICACIES AT OLD AIRPORT ROAD FOOD CENTRE






In just a 6-min stroll, experience one of the most popular and busiest hawker centres. Dive deep into flavourful local cuisine at the Old Airport Road Food Centre and beat the long queues with your ease of access. The abundance doesn't end there: relish an array of dining choices that await you at Joo Chiat and Katong, along with exquisite culinary experiences available at Marina Bay Sands and East Coast Park.



WHET YOUR APPETITE AT MICHELIN-STARRED RESTAURANTS AT MBS



SAVOUR YOUR DRINK WITH THE COOL BREEZE OF EAST COAST PARK



The Mall






KALLANG WAVE

The Merrier

For the best of retail therapy is an address immersed in the luxury of choices. Delight in some of the most famed malls like Parkway Parade and Suntec City that are only a 5-min and 7-min drive away respectively.



The busy city calls for a life of reinvigoration and relaxation. Walk on sandy beaches, sightsee iconic landmarks, keep up with your fitness routine, or have your senses stimulated by nature. Your desire for leisure will always remain fulfilled.











GEYLANG PARK CONNECTOR

 $\{H\}$

Pursue Your Interests. They Could Lead To Surprises.



Curated For The Bright & Promising



Kong hwa school (within 1km)



TANJONG KATONG GIRLS' SCHOOL, 6-MIN WALK



TANJONG KATONG PRIMARY SCHOOL, 5-MIN DRIVE

The promise of a prestigious future is a testament to quality living. Discover Kong Hwa School within excellent proximity of 1km, and Tanjong Katong Primary School in just a 5-min drive. You're also near other esteemed institutions like Dunman High School and Chung Cheng High School (Main) in just a 5-min drive and a 7-min walk respectively. The educational standards of the elites are certainly met.









DUNMAN HIGH SCHOOL, 5-MIN DRIVE



SKYLINES AND CITY LIGHTS, ALL WITHIN YOUR SIGHT.



Unblocked views of low-rise residentia await the North and South facing orientation, along with views of the stunning sea between buildings. For the westward-facing view, you have a direct vision towards the sublime CBD and Marina Bay. Find them all packaged in a single, luxury development.

and so as The Local and St.



Arrive To Style And A Relaxing Lifestyle



ARRIVAL PLAZA / FEATURE ROUNDABOUT





With an arrival of grandeur made for the high life, you're greeted with a vision of a unique-shaped pool. Enjoy this captivating view from the gym within a grand clubhouse. A home that's shaped to savour the finer things in life.



Shaping The Many Scapes Of Dunman, While Reaffirming Your Distinction.



Inspired by the river, the majestic development reflects its vitality and dynamism. The flowing and lively energy can be felt in the division of 4 zones: City Life, River Life, Nature Life, and The Grand Life. A breath of fresh air has arrived, shaping the new scapes of Dunman.

SKYSCAPE

4 DISTINCTIVE ZONES, 1 TAKEAWAY -GOOD VIBES ONLY.



ville



Take It Slow. The Best Pleasures Are Here Right At Home.



Opulence resides right within your lavish abode. Whether you choose to socialise, maintain an active lifestyle, or retreat to a zen space, facilities surround you at all corners to satisfy your mood cravings. LANDSCAPE



DLIAGE GARDEN

Tranquility Ensues Amidst Luxury

Revitalize those strained muscles after a long day of work. Inspired by the massage fountain, this Hydro Massage Pool is designed to have a calming effect on your body. Go in for a relaxing swim at the Grand Pool and engage with the energy of the Hydro Massage's surge of water. You will emerge fresh and energised.



HYDRO MASSAGE POO



Leave Your Inhibitions Aside. Embrace Your Fun-loving Side.



RAINBOW RIVER (PLAY AREA)





SPLASH PLAY ZONE








E HOUSE PLAYGROUNI

The expansive kid's play area contains designated dry and wet play zones that are curated to engage the children's cheery side. Put a smile on your child's face with exciting facilities like the trigger-activated Splash Bucket and the lively Treehouse Playground.

In A City That Never Sleeps, Serenity Is A Luxury.

The grandeur seems never-ending. Show your forehand's forte to ace the game at the Tennis Court, and then slip in some me time to catch a cool breeze at the Reading Pavilion. With the wealth of facilities that can be discovered within the haven, revel in your own world of pure satisfaction.









LANDSCAPE





COURTYA



DREST (

Nature is always just a whisper away, with greenery peeking at every nook and cranny of your tranquil abode.

> Urban + Nature. A Celebration Of Relationships.

LANDSCAPE

On days when heading outside for a workout isn't your cup of tea, look no further than your home. The luxury condo presents an array of fitness facilities to fulfil all your wellness needs.





DECK

JEWEL CLUBHOUSE







Overlooking the charming river is the Jewel Clubhouse. This exquisite structure houses private function rooms on levels 2 and 3, with 5 curated shops on level 1. Anything desired, everything fulfilled.



Throw A Party. Slip Away For A Coffee. Anytime.




A COMFORTING SANCTUARY, FINE-TUNED IN ELEGANCE.





Functionality In Its Most Elegant Form








A smart layout configuration presents the best cross-ventilation and naturally illuminated interiors. You'll experience gold-class living that sets you apart with exceptional space, a full range of premium fittings, and the luxury of a private lift.




Spruce Up In Style

The world is your oyster, and your home is yours to define. Curate your own work or study room by transforming the additional multi-function room.



HOMESCAPE

1 1




A space of possibilities allows you the flexibility to envision it as you desire. Build your very own gaming, streaming, or multimedia room and revel in the world you've created.



For Multi-Gen Families

Luxuriate in the peace of mind that comes from living together with all your loved ones. Dual-key units are the perfect choice for multi-gen families that wish to live under the same roof.



Dual Key Unit – Living Large And Living Together





For Rental Yield

If you're seeking an alternative, there are always other options. Pick your ideal tenant and explore the opportunity for rental yields.



Miele

Whatever the style of your kitchen: Miele is always a perfect match. An incomparable range of built-in kitchen appliances, with consistency in design lines and colour options.



stield



One Kitchen, Many Possibilities.

Begin a life of elevated living in a home furnished with quality fittings.

GESSI

With an entirely "Made in Gessi" in-house production process, the company represents the most authentic embodiment of the "Made in Italy" philosophy, incorporating Italian beauty, design, and lifestyle into each of its products and distributing them all over the world.

Spruce Up Your Space With Quality And Functionality



De Dietrich

Since its creation, De Dietrich has continued a quest for innovations and unique technology by way of in-depth understanding, an exceptional level of expertise, and meticulous processes. De Dietrich skilfully plays its part in designing and manufacturing perfectly finished models.

KOHLER.

Kohler Co. has been enhancing the quality of life through water-efficient products which have an enormous role to play in the advocacy for safe water. The brand is designing products that don't just look beautiful, but also use significantly less water.

FRANKE

Each unrivalled Franke product merges together in functional systems aimed to facilitate your life and please your eye, thanks to perfectly matching colours, designs, and combinations. When everything comes together, it's easier to enjoy every moment.

SAMSUNG

Smart, spacious refrigerators. French Door and Side-by-Side refrigerators with smart features to help you do everything from playing music to reducing waste. Washers are equipped with 4 smart sensors, giving you cleaner clothes in half the time while protecting fabric. Al control suggests a personalised experience for you.

Made for the modern lifestyle, Vintec wine cabinets can be built into your kitchen or as an added feature to your living room or study. Climate-Controlled Wine Cabinets protect wines for the short or long term, optimizing storage space while maximizing capacity for a stunning wine collection showcase.





VINTEC

amerec

Amerec is an industry leader in steam solutions, believes in the beauty of functionality, and knows how to create the perfect steam bath environment. Get ready to be purified as all the units have a refreshing steam room attached to the master bathroom. Both your body and your mind will love it.

S



THE CITY LIFE

1 GUARD HOUSE 2 FEATURE ROUNDABOUT 3 ARRIVAL PLAZA 4 WELCOME LAWN 5 SCENTED GARDEN 6 BBQ PAVILION 1 7 TAICHI DECK

THE RIVER LIFE

- 8 GRAND POOL 9 KIDS' POOL 10 HYDRO MASSAGE POOL
- 11 VIEWING BRIDGE
- 12 POOL DECK
- 13 AQUA DECK 14 JACUZZI
- 15 AQUA PAVILION
- 16 RIVER GARDEN
- 17 OASIS LOUNGE
- 18 OUTDOOR SHOWER

- 19 POOL CLUBHOUSE 1ST STOREY:
 - TOILET / CHANGING ROOM / SAUNA - HANDICAPPED TOILET
 - 2ND STOREY:
 - POOL FUNCTION ROOM 1
 - POOL FUNCTION ROOM 2 - POOL YOGA LAWN
 - POOL LAWN
 - 3RD STOREY:
 - GRAND GYM

THE NATURE LIFE

- 20 TREETOP WALK
- 21 BBQ PAVILION 2
- 22 SPLASH PLAY ZONE
- 23 RAINBOW RIVER (PLAY AREA)
- 24 TREE HOUSE PLAYGROUND
- 25 3G OUTDOOR FITNESS
- 26 VIEWING DECK [ABOVE] - TINY TOTS (TODDLER PLAY AREA)[BELOW]
- 27 TERRACE RAMP
- 28 FERN COURTYARD
- 29 FOREST COURTYARD
- 30 NATIVE COURTYARD
- 31 OUTDOOR SHOWER

THE GRAND LIFE

- 32 TENNIS COURT BBQ PAVILION 3 34 TRANQUIL POND 35 FOLIAGE GARDEN
- 39 WELLNESS LAWN
- JEWEL FUNCTION ROOM 2 - FAMILY TOILET

40 JEWEL CLUBHOUSE

1ST STOREY:

- PLAZA

- SHOPS

2ND STOREY:

- JEWEL GARDEN PATIO - JEWEL LIBRARY

- COMMUNAL / HANDICAPPED /

FEMALE / MALE TOILET

- JEWEL FUNCTION ROOM 1

- JEWEL VIEWING DECK
- JEWEL LAWN
- 3RD STOREY:
- JEWEL FUNCTION ROOM 3 - KARAOKE / MUSIC ROOM
- GOLF SIMULATOR / GAMES ROOM

- 36 GARDEN LOUNGE 37 SENSORY GARDEN **38** READING PAVILION

ANCILLARY

- \Lambda RAMP TO BASEMENT
- B ENTRANCE RAMP
- D SERVICE GATE
- **BULK METER**
- GENSET ROOM (OPEN TO SKY)
- G SIDE GATE 1 (TO DUNMAN ROAD)
- H) SIDE GATE 2 (TO MRT / PCN)
- SIDE GATE 3 (TO PCN)
- SIDE GATE 4 (TO DUNMAN ROAD)
- C PASSENGER LIFT 20 (DROP OFF)
- PASSENGER LIFT 19 (POOL CLUBHOUSE)
- M PASSENGER LIFT 18 (JEWEL CLUBHOUSE)
- N MANAGEMENT OFFICE
- 5 FIRE COMMAND CENTRE
- BIN CENTRE (BASEMENT 1)
- Q SUBSTATION (BASEMENT 1)
- R MDF ROOM (BASEMENT 1)
- S CONSUMER SWITCH ROOM (BASEMENT 1)

WATER TANKS

3 BEDROOM (GRAND)

TYPE 3BR G

TYPE 3BR G-H 169 SQM / 1819 SQFT

6 SQM AC LEDGE,

(INCLUSIVE OF 9 SQM BALCONY,

#18-06 (mirrored)

3 SQM PRIVATE LIFT LOBBY & 32 SQM STRATA VOID) BLOCK 2 #18-03

137 SQM / 1475 SQFT (INCLUSIVE OF 9 SQM BALCONY, 6 SQM AC LEDGE & 3 SQM PRIVATE LIFT LOBBY) BLOCK 2 #03-03 to #17-03 #03-06 to #17-06 (mirrored)

FLOOR	1	2	3	4	5	6
18	5 BR G1-H	4BR G1-H	3BR G-H	4BR G2-H	5 BR G2-H	3 BR G-H
17	5 BR G1	4 BR G1	3BR G	4 BR G2	5 BR G2	3 BR G
16	5 BR G1	4 BR G1	3BR G	4 BR G2	5 BR G2	3 BR G
15	5 BR G1	4 BR G1	3BR G	4 BR G2	5 BR G2	3 BR G
14	5 BR G1	4 BR G1	3BR G	4 BR G2	5 BR G2	3 BR G
13	5 BR G1	4 BR G1	3BR G	4 BR G2	5 BR G2	3 BR G
12	5 BR G1	4 BR G1	3BR G	4 BR G2	5 BR G2	3 BR G
11	5 BR G1	4 BR G1	3BR G	4 BR G2	5 BR G2	3 BR G
10	5 BR G1	4 BR G1	3BR G	4 BR G2	5 BR G2	3 BR G
9	5 BR G1	4 BR G1	3BR G	4 BR G2	5 BR G2	3 BR G
8	5 BR G1	4 BR G1	3BR G	4 BR G2	5 BR G2	3 BR G
7	5 BR G1	4 BR G1	3BR G	4 BR G2	5 BR G2	3 BR G
6	5 BR G1	4 BR G1	3BR G	4 BR G2	5 BR G2	3 BR G
5	5 BR G1	4 BR G1	3BR G	4 BR G2	5 BR G2	3 BR G
4	5 BR G1	4 BR G1	3BR G	4 BR G2	5 BR G2	3 BR G
3	5 BR G1	4 BR G1	3BR G	4 BR G2	5 BR G2	3 BR G
2				4 BR G2	5 BR G2	
1				4 BR G2-PES	5 BR G2-PES	
BASEMENT 1						

Block 2 Dunman Road Singapore 439188

DIAGRAM

CHEMATIC

Γ		
		₽
	■	Г
	WALK IN WARDROBE	
	┟└───₩	(



4 BEDROOM (GRAND)

5 BEDROOM (GRAND)

LEGEND:

ST

RC

 \bowtie

VOID SPACE (EXCLUDED FROM STRATA AREA)

6M

STORE WC WATER CLOSET

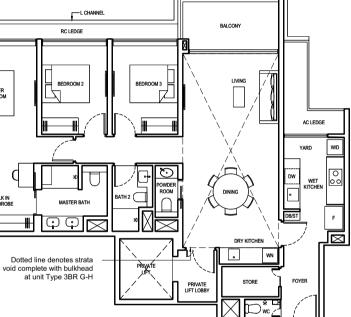
WN WINE CHILLER

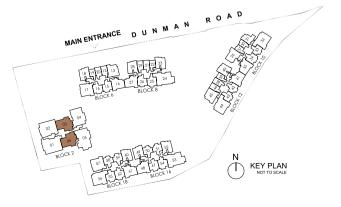
DW DISHWASHER AC AIR-CONDITIONER

- W/D WASHER AND DRYER

- F FRIDGE

- DB DISTRIBUTION BOARD





REINFORCED CONCRETE (EXCLUDED FROM STRATA AREA)

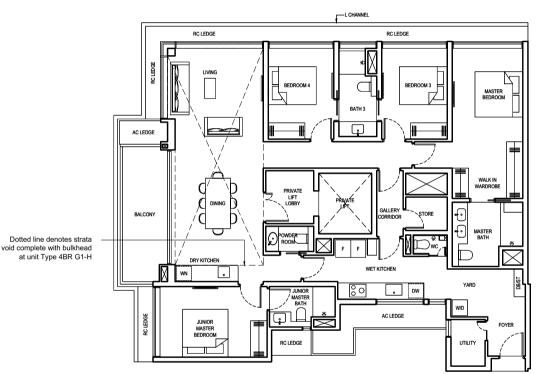
4 BEDROOM (GRAND)

TYPE 4BR G1

179 SQM / 1927 SQFT (INCLUSIVE OF 11 SQM BALCONY, 9 SQM AC LEDGE & 5 SQM PRIVATE LIFT LOBBY) BLOCK 2 #03-02 to #17-02

TYPE 4BR G1-H

215 SQM / 2314 SQFT (INCLUSIVE OF 11 SQM BALCONY, 9 SQM AC LEDGE, 5 SQM PRIVATE LIFT LOBBY & 36 SQM STRATA VOID) BLOCK 2 #18-02



LEGEND:

FRIDGE F

- W/D WASHER AND DRYER
- DB DISTRIBUTION BOARD
- ST STORE
- WC WATER CLOSET
- WN WINE CHILLER
- DW DISHWASHER
- AC AIR-CONDITIONER
- REINFORCED CONCRETE (EXCLUDED FROM STRATA AREA)

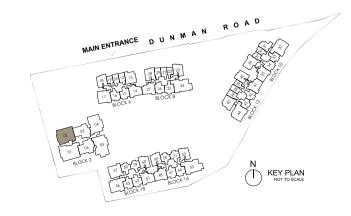
ALL PLANS ARE SUBJECT TO CHANGES BY THE RELEVANT AUTHORITIES.

MEASUREMENTS ARE APPROXIMATE ONLY AND SUBJECT TO FINAL SURVEY. INFORMATION ACCURATE AT POINT OF PRINTING. BP NO.: A1716-00003-2022-BP01 DATED 15 MAY 2023

6M

- \bowtie VOID SPACE (EXCLUDED FROM STRATA AREA)
- RC

BP NO.: A1716-00003-2022-BP02 DATED 16 JUNE 2023



4 BEDROOM (GRAND)

TYPE 4BR G2-PES

166 SQM/ 1787 SQFT (INCLUSIVE OF 15 SQM PES, , 7 SQM AC LEDGE & 4 SQM PRIVATE LIFT LOBBY) BLOCK 2 #01-04

TYPE 4BR G2

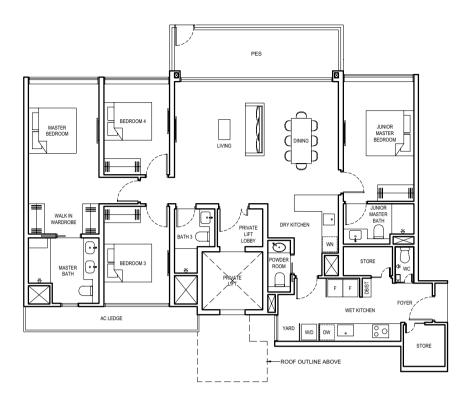
166 SQM / 1787 SQFT (INCLUSIVE OF 15 SQM BALCONY, 7 SQM AC LEDGE & 4 SQM PRIVATE LIFT LOBBY) BLOCK 2 #02-04 to #17-04

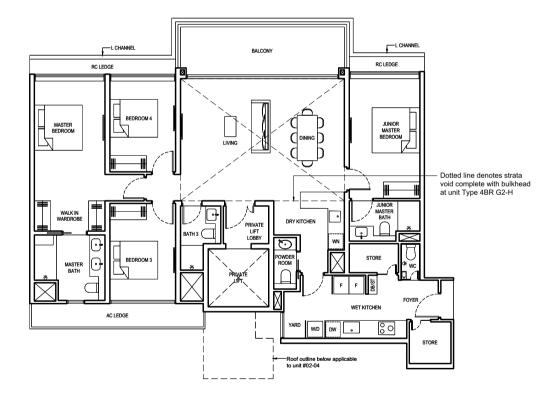
TYPE 4BR G2-H

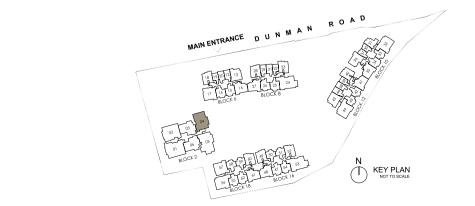
200 SQM / 2153 SQFT (INCLUSIVE OF 15 SQM BALCONY, 7 SQM AC LEDGE, 4 SQM PRIVATE LIFT LOBBY & 34 SQM STRATA VOID) BLOCK 2 #18-04

LEGEND:

- F FRIDGE
- W/D WASHER AND DRYER
- DISTRIBUTION BOARD DB
- ST STORE
- WC WATER CLOSET
- WN WINE CHILLER
- DW DISHWASHER
- AIR-CONDITIONER AC RC
- REINFORCED CONCRETE (EXCLUDED FROM STRATA AREA) \bowtie VOID SPACE (EXCLUDED FROM STRATA AREA)
- 6M







BP NO.: A1716-00003-2022-BP02 DATED 16 JUNE 2023

ALL PLANS ARE SUBJECT TO CHANGES BY THE RELEVANT AUTHORITIES. MEASUREMENTS ARE APPROXIMATE ONLY AND SUBJECT TO FINAL SURVEY. INFORMATION ACCURATE AT POINT OF PRINTING. BP NO.: A1716-00003-2022-BP01 DATED 15 MAY 2023

6M

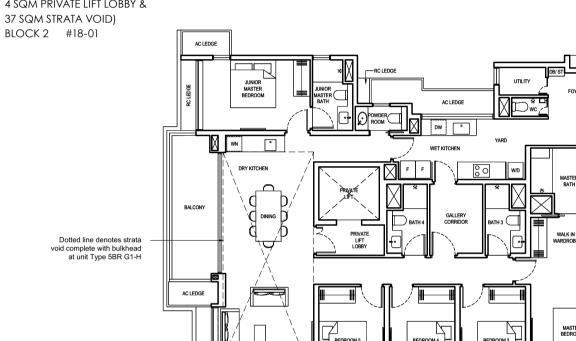
- \bowtie VOID SPACE (EXCLUDED FROM STRATA AREA)
- REINFORCED CONCRETE (EXCLUDED FROM STRATA AREA)
- RC
- AC AIR-CONDITIONER
- DW DISHWASHER
- WN WINE CHILLER
- HS HOUSEHOLD SHELTER
- WC WATER CLOSET
- ST STORE
- DISTRIBUTION BOARD DB
- W/D WASHER AND DRYER

- FRIDGE
- F

- LEGEND:







RC LEDGE

 \Box

MASTER BATH

MASTER BEDROOM

RC LEDGE

Z

MAIN ENTRANCE DUNMAN ROAD

N KEY PLAN

243 SQM / 2615 SQFT (INCLUSIVE OF 12 SQM BALCONY, 10 SQM AC LEDGE, 4 SQM PRIVATE LIFT LOBBY & 37 SQM STRATA VOID)

TYPE 5BR G1-H

10 SQM AC LEDGE & 4 SQM PRIVATE LIFT LOBBY) BLOCK 2 #03-01 to #17-01

206 SQM / 2217 SQFT (INCLUSIVE OF 12 SQM BALCONY,

TYPE 5BR G1

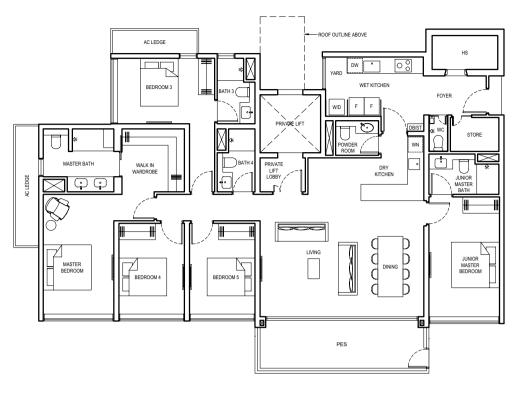
5 BEDROOM

(GRAND)

5 BEDROOM (GRAND)

TYPE 5BR G2-PES

198 SQM / 2131 SQFT (INCLUSIVE OF 15 SQM PES, 9 SQM AC LEDGE & 3 SQM PRIVATE LIFT LOBBY) BLOCK 2 #01-05

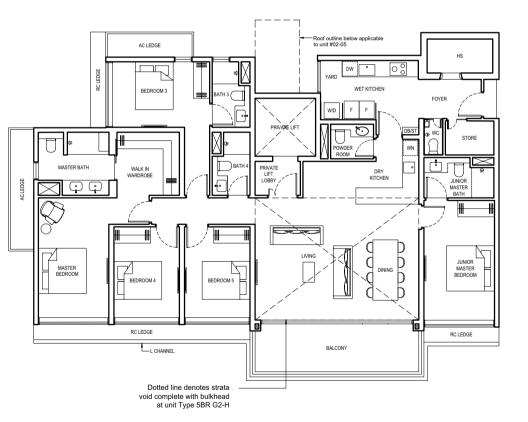


TYPE 5BR G2

198 SQM / 2131 SQFT (INCLUSIVE OF 15 SQM BALCONY, 9 SQM AC LEDGE & 3 SQM PRIVATE LIFT LOBBY) BLOCK 2 #02-05 to #17-05

TYPE 5BR G2-H

232 SQM/ 2497 SQFT (INCLUSIVE OF 15 SQM BALCONY, 9 SQM AC LEDGE, 3 SQM PRIVATE LIFT LOBBY & 34 SQM STRATA VOID) BLOCK 2 #18-05



LEGEND:

DB

ST

WC

HS

WN

AC

RC

 \bowtie

F FRIDGE

STORE

DW DISHWASHER

W/D WASHER AND DRYER

WATER CLOSET

WINE CHILLER

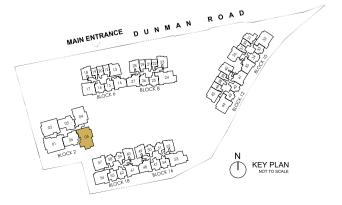
AIR-CONDITIONER

VOID SPACE (EXCLUDED FROM STRATA AREA)

6M

DISTRIBUTION BOARD

HOUSEHOLD SHELTER



REINFORCED CONCRETE (EXCLUDED FROM STRATA AREA)

6M

- \bowtie VOID SPACE (EXCLUDED FROM STRATA AREA)
- RC REINFORCED CONCRETE (EXCLUDED FROM STRATA AREA)
- AC AIR-CONDITIONER
- DW DISHWASHER
- WN WINE CHILLER
- HS HOUSEHOLD SHELTER
- WC WATER CLOSET
- ST STORE
- DB DISTRIBUTION BOARD
- W/D WASHER AND DRYER
- F FRIDGE
- LEGEND:

PENTHOUSE

(GRAND)

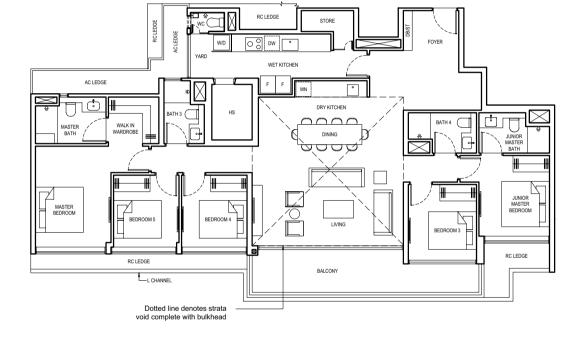
TYPE PH-1

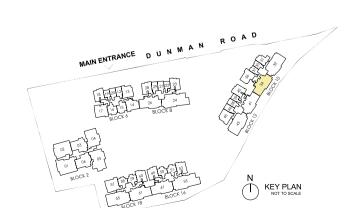
221 SQM / 2379 SQFT

9 SQM AC LEDGE & 38 SQM STRATA VOID)

BLOCK 10 #18-34

(INCLUSIVE OF 16 SQM BALCONY,



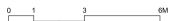


TYPE PH-2 217 SQM / 2336 SQFT

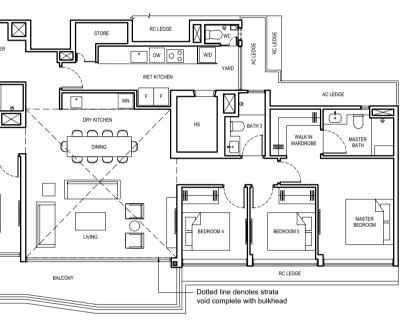
(INCLUSIVE OF 17 SQM BALCONY, 9 SQM AC LEDGE & 38 SQM STRATA VOID) BLOCK 12 #18-41

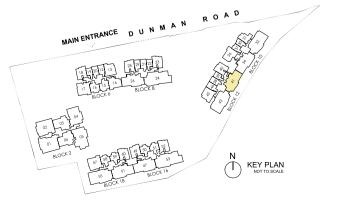


- F FRIDGE
- W/D WASHER AND DRYER
- DISTRIBUTION BOARD DB
- STORE
- ST
- WC WATER CLOSET
- HS HOUSEHOLD SHELTER
- WN WINE CHILLER
- DW DISHWASHER
- AC AIR-CONDITIONER
- REINFORCED CONCRETE (EXCLUDED FROM STRATA AREA) RC
- \bowtie VOID SPACE (EXCLUDED FROM STRATA AREA)





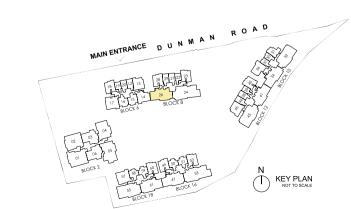




6M

- \bowtie VOID SPACE (EXCLUDED FROM STRATA AREA)
- RC REINFORCED CONCRETE (EXCLUDED FROM STRATA AREA)
- AC AIR-CONDITIONER
- DW DISHWASHER
- WN WINE CHILLER
- HS HOUSEHOLD SHELTER
- WC WATER CLOSET
- ST STORE
- DB DISTRIBUTION BOARD
- W/D WASHER AND DRYER
- F FRIDGE

LEGEND:



\boxtimes	void sp	ACE (EXCL	UDED FROM STRA	TA AREA)
0	1	3	6M	

LEGEND:

FRIDGE

STORE

W/D WASHER AND DRYER

WATER CLOSET

WINE CHILLER DW DISHWASHER

AC AIR-CONDITIONER

DISTRIBUTION BOARD

HOUSEHOLD SHELTER

F

DB

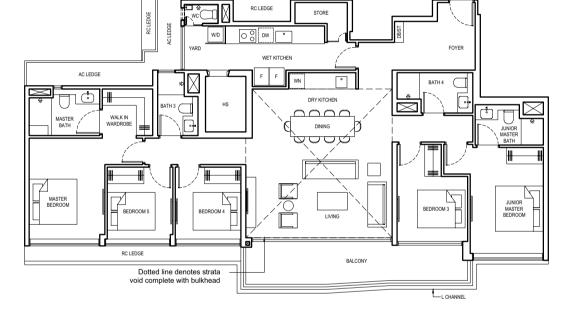
ST

WC

WN

HS

ALL PLANS ARE SUBJECT TO CHANGES BY THE RELEVANT AUTHORITIES. MEASUREMENTS ARE APPROXIMATE ONLY AND SUBJECT TO FINAL SURVEY. INFORMATION ACCURATE AT POINT OF PRINTING. BP NO.: A1716-00003-2022-BP01 DATED 15 MAY 2023 BP NO.: A1716-00003-2022-BP02 DATED 16 JUNE 2023



TYPE PH-4

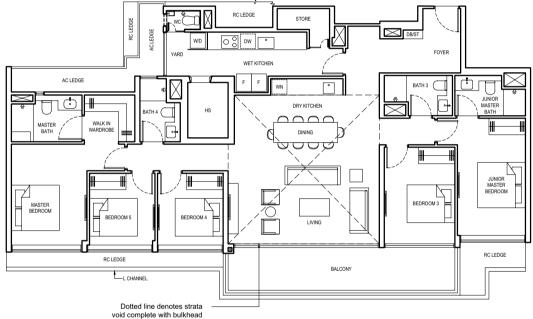
226 SQM / 2433 SQFT (INCLUSIVE OF 18 SQM BALCONY, 9 SQM AC LEDGE & 38 SQM STRATA VOID) BLOCK 16 #18-47 BLOCK 18 #18-61 (mirrored)

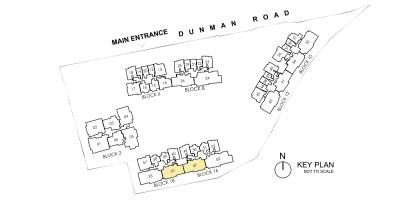
PENTHOUSE (GRAND)

TYPE PH-3

222 SQM / 2390 SQFT (INCLUSIVE OF 16 SQM BALCONY, 9 SQM AC LEDGE & 36 SQM STRATA VOID) BLOCK 8 #18-26

PENTHOUSE (GRAND)





RC REINFORCED CONCRETE (EXCLUDED FROM STRATA AREA)

6M

- \bowtie VOID SPACE (EXCLUDED FROM STRATA AREA)
- RC REINFORCED CONCRETE (EXCLUDED FROM STRATA AREA)
- AC AIR-CONDITIONER
- DW DISHWASHER
- WN WINE CHILLER
- WC WATER CLOSET
- ST STORE
- DB DISTRIBUTION BOARD
- W/D WASHER AND DRYER

PENTHOUSE

(GRAND)

TYPE PH-5

247 SQM / 2659 SQFT

46 SQM STRATA VOID)

BLOCK 10 #18-32

9 SQM AC LEDGE,

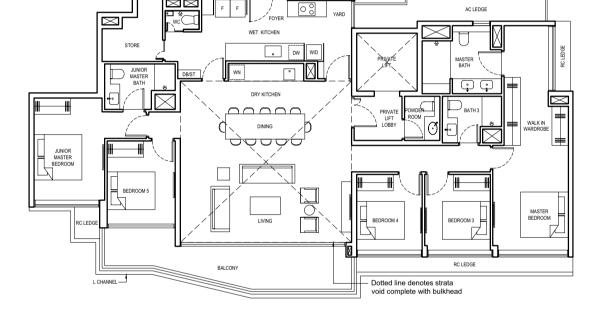
(INCLUSIVE OF 18 SQM BALCONY,

4 SQM PRIVATE LIFT LOBBY &

BLOCK 12 #18-43 (mirrored)

FRIDGE F

LEGEND:



MAIN ENTRANCE DUNMAN ROAD

N KEY PLAN NOT TO SCALE

PENTHOUSE (GRAND)

TYPE PH-6

256 SQM / 2756 SQFT (INCLUSIVE OF 19 SQM BALCONY, 9 SQM AC LEDGE, 4 SQM PRIVATE LIFT LOBBY & 46 SQM STRATA VOID) BLOCK 18 #18-55

AC LEDGE

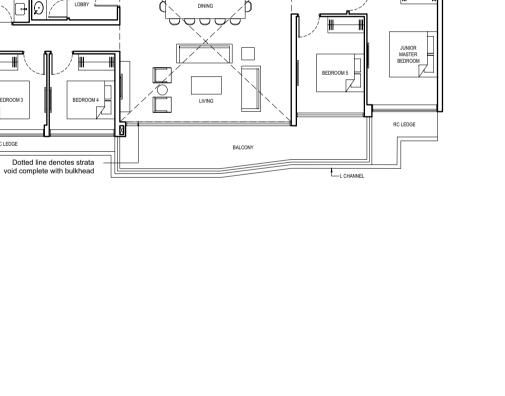
RC LEDGE

LEGEND:

- F FRIDGE
- W/D WASHER AND DRYER
- DISTRIBUTION BOARD
- DB
- ST STORE
- WC WATER CLOSET
- WN WINE CHILLER
- DW DISHWASHER
- AC AIR-CONDITIONER
- REINFORCED CONCRETE (EXCLUDED FROM STRATA AREA) RC
- \bowtie VOID SPACE (EXCLUDED FROM STRATA AREA)



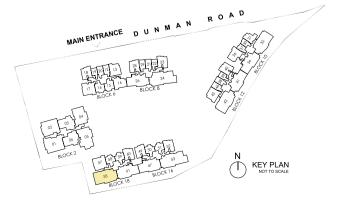
ALL PLANS ARE SUBJECT TO CHANGES BY THE RELEVANT AUTHORITIES. ALL PLANS ARE SUBJECT TO CHANGES BT THE RELEVANT AUTHORITIES. MEASUREMENTS ARE APPROXIMATE ONLY AND SUBJECT TO FINAL SURVEY. INFORMATION ACCURATE AT POINT OF PRINTING. BP NO.: A1716-00003-2022-BP01 DATED 15 MAY 2023 BP NO.: A1716-00003-2022-BP02 DATED 16 JUNE 2023



WET KITCHE

DINING

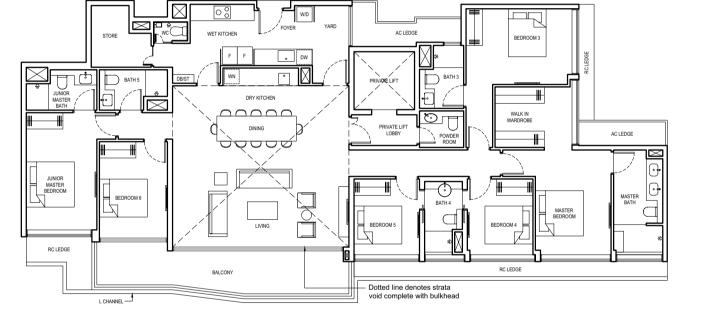
W/D DW .

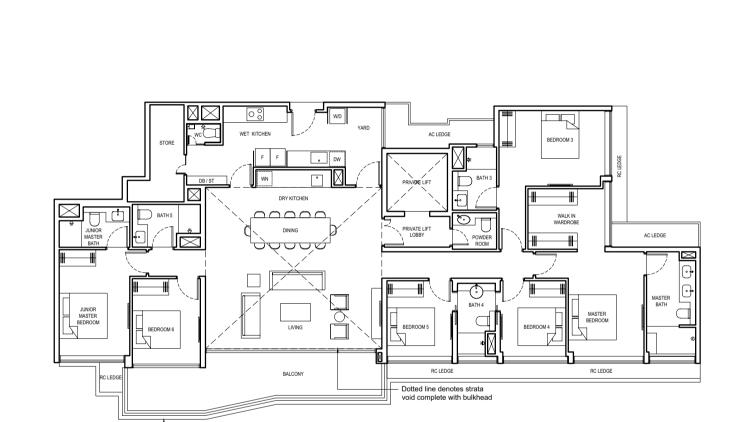


6M

- \bowtie VOID SPACE (EXCLUDED FROM STRATA AREA)
- REINFORCED CONCRETE (EXCLUDED FROM STRATA AREA) RC
- AC AIR-CONDITIONER
- DW DISHWASHER
- WN WINE CHILLER
- WC WATER CLOSET
- ST STORE
- DB DISTRIBUTION BOARD
- W/D WASHER AND DRYER

LEGEND: FRIDGE F





TYPE PH-8

285 SQM / 3068 SQFT (INCLUSIVE OF 21 SQM BALCONY, 9 SQM AC LEDGE, 4 SQM PRIVATE LIFT LOBBY & 48 SQM STRATA VOID) BLOCK 8 #18-24

MAIN ENTRANCE DUNMAN ROAD N KEY PLAN NOT TO SCALE

6M

LEGEND:

FRIDGE

STORE

WC WATER CLOSET

WN WINE CHILLER

DW DISHWASHER AC AIR-CONDITIONER

W/D WASHER AND DRYER

DISTRIBUTION BOARD

F

DB

ST

RC

 \bowtie

ALL PLANS ARE SUBJECT TO CHANGES BY THE RELEVANT AUTHORITIES. ALL PLANS ARE SUBJECT TO CHANGES BT THE RELEVANT AUTHORITIES. MEASUREMENTS ARE APPROXIMATE ONLY AND SUBJECT TO FINAL SURVEY. INFORMATION ACCURATE AT POINT OF PRINTING. BP NO.: A1716-00003-2022-BP01 DATED 15 MAY 2023 BP NO.: A1716-00003-2022-BP02 DATED 16 JUNE 2023

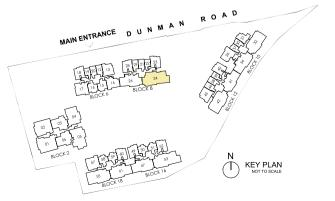
VOID SPACE (EXCLUDED FROM STRATA AREA)






TYPE PH-7

284 SQM / 3057 SQFT (INCLUSIVE OF 19 SQM BALCONY, 9 SQM AC LEDGE, 4 SQM PRIVATE LIFT LOBBY & 48 SQM STRATA VOID) BLOCK 16 #18-53



REINFORCED CONCRETE (EXCLUDED FROM STRATA AREA)













Architect:



EDGEPROP SINGAPORE EXCELLENCE AWARDS 2020





PARC CLEMATIS by Sina-Haivi Gold Pte Ltd BEST MEGA - SCALE CONDO DEVELOPMENT

KOHLER

WINNER

BEST MEGA - SCALE


Parc Clem y Sing-Haiy Pte Ltd

ASIA















Recognised by BCA for consistent construction quality of private residential projects over the past six years

CONQUAS BANDING



PARC CLEMATIS Green Mark Gold Plus

Green Mark Gold Plus



BUILDING EXCELLENCE FOR GENERATIONS

SingHaiyi Group ("SingHaiyi" or the "Group") is a fast growing, diversified company focused on property development, investment and management services. The Group is led by a management team that has deep insights and strong connections that enables access to unique and rare investment opportunities. Apart from an established track record in residential property development, the Group also holds a diversified portfolio of income-generating assets in the commercial and retail sectors in Singapore and overseas.

Backed by the philosophy of "精誠存信 佳業傳承", SingHaiyi is founded on business excellence and integrity, and endeavours to build a trustworthy and reliable brand for enduring growth and a legacy for generations. At SingHaiyi, we are driven by our goal of establishing a sustainable business and a trustworthy brand that is prime for enduring growth capable of lasting for generations.



PARC CLEMATIS

Located at 2 - 20 Jalan Lempeng, it is set in a mature estate locale surrounded by a plethora of amenities including wet-market, hawker centre, shopping malls and popular eating establishments. It is also within walking distance to Clementi MRT station and surrounded by prestigious schools. It is a communal living theme residential that caters to home buyers' diverse needs.



THE GAZANIA

Located at 5 – 19 How Sun Drive and nestled amidst a serene private estate enclave, it is surrounded by an ensemble of amenities and easy access to nearby shopping malls, where banks, supermarkets and restaurants are aplenty. It is approximately a 3-minute walk from Bartley MRT station and is in close proximity to elite schools.





THE LILIUM

Located at 29 – 33 How Sun Road, it is approximately a 5-minute walk to Bartley MRT station and is in close proximity to reputable schools and international schools. Commuting to nearby shopping malls, banks, supermarkets and restaurants will be a breeze as it is surrounded by a multitude of appealing amenities.

9 PENANG ROAD

SingHaiyi, together with our joint venture partners, acquired the property at 9 Penang Road in December 2015, marking our first foray into commercial property redevelopment in Singapore. Located in close proximity to the Orchard Road commercial and shopping belt and easily accessible from Dhoby Ghaut MRT station, 9 Penang Road is a Grade A office building comprising two wings and eight levels of office space, as well as one floor of retail space. The office tower offers column-free efficient floor plates with high ceiling.

PROPERTYGURU ASIA PROPERTY AWARDS SINGAPORE 2018 / 2019

CONSTRUCTION QUALITY ASSESSMENT SYSTEM





THE GAZANIA • THE LILIUM • 9 PENANG ROAD • THE VALES





THE LILIUM Green Mark Gold Plus 9 PENANG ROAD Green Mark Platinum

SINGAPORE PRESTIGE **BRAND AWARD 2020 / 2021**



THE VALES Green Mark Gold Plus



BUILDING YOUR WORLD, YOUR HOME, YOUR WAY

CSC Land Group is a future-ready developer with a rich parentage of China State Construction Engineering Corporation (CSCEC), the world's largest investment and construction conglomerates, ranked 9th on 2022 Fortune Global 500 Enterprises.

The heritage had been extended locally since 1992, in capacity of China Construction (South Pacific) Development Co Pte Ltd (CCDC), one of the most awarded A1 builders registered with Building Construction Authority (BCA). Now, 1 in 25 people lives in a quality home built by CCDC. Together, we are here to create lasting value for our customers and investors.

We are building a world where people and community can fulfil their aspirations. We develop spaces with empathy, showing a clear understanding of our customers' needs and desires. Our assets are high on value and functionality, balanced with good design and a sense of purpose.

We believe that our customers' homes are not just homes, they are their world and we are building them, their way.



TWIN VEW

A reflection of riverside lifestyle, Twin VEW, a completed project is an architectural scenography. Two modern elevated residential towers offering optimum ground space for landscaping and recreational facilities. Lush cascading contours inspired by paddy rice fields and various lifestyle zones, residents are pampered to a resort living every day. Designed to uplift senses, Twin VEW is a stunning respite from the rigours of everyday life, with picture-perfect views of the Pandan reservoir. Located in West Coast, near Singapore's second Central Business District - Jurong Lake District, residents will benefit from this rare opportunity of live-work-play experience.



VERDALE

VERDALE is inspired by the concept of "Forest Bathing", or Shinrin-yoku, a Japanese practice scientifically proven as a way to help reduce the stress and strain of urban life. Nestled in the Beauty World enclave, homeowners are offered a perfect balance of peaceful solitude just minutes away from vibrant city life. A home within Singapore's most well-known nature sites and reserves, namely Bukit Timah Nature Reserve and Bukit Batok Nature Park, as well as key recreational corridors such as the Rail Corridor and Coast-to-Coast trail.



PARC GREENWICH

Parc Greenwich, located opposite Seletar Hills and minutes' drive from Serangoon Gardens, is a home in an urban village. Offering a modern, vibrant and idyllic lifestyle, Parc Greenwich has dedicated recreational zones with a multitude of facilities and is the promise of a meaningful future, where moments, milestones, and memories are created. This brand new Executive Condominium is near Fernvale LRT station, the North Coast Innovation Corridor and the upcoming Punggol Digital District.



PROPERTYGURU ASIA PROPERTY AWARDS SINGAPORE 2018 / 2021



TWIN VEW by CSC Land Group (Singapore) Pte Ltd BEST PRIVATE CONDO DEVELOPMENT





CSC LAND GROUP (SINGAPORE) PTE LTD Recognised by BCA for consistent

construction quality of private residential projects over the past six years

TWIN VEW Green Mark Gold Plus

BEST PRIVATE CONDO

ARCHITECTURAL DESIGN

EDGEPROP SINGAPORE EXCELLENCE AWARDS 2019





BEST PRIVATE CONDO LANDSCAPE ARCHITECTURAL DESIGN



TWIN VEW by CSC Land Group (Singapore) Pte Ltd BEST PRIVATE CONDO INTERIOR DESIGN

CONSTRUCTION QUALITY ASSESSMENT SYSTEM



TWIN VEW





Singapore Property Awards 2022 Twin VEW Residential High Rise Category





VERDALE Green Mark Gold

Developer: Grand Dunman Pte Ltd. Company Registration No.: 202223759E. Developer's License No.: C1456. Tenure of Land: Leasehold tenure of 99 years commencing from 12 September 2022. Expected Date of Vacant Possession: 31 December 2028. Expected Date of Legal Completion: 31 December 2031. Lot & Mukim No.: Lot(s) 07677W MK 25. Encumbrances: Caveat IH/517236L in favour of DBS Bank Ltd.

While every reasonable care has been taken in preparing this brochure, neither the developer nor its agents will be held responsible for any inaccuracies or omissions. To the extent permissible by law, the statements, information and depictions in this brochure may not be relied upon as statements or representations of fact, and they are not intended to form any part of the contract for the sale of the housing units. All information and specifications are current at the time of going to press and are subject to such changes as may be required by the developer. All plans and models are not to scale unless expressly stated and are subject to any amendments which are required or approved by the relevant authorities. Renderings and illustration are artist's impressions only and photographs are only décor suggestions and cannot be regarded as representations of fact. The brand, colour and model of all materials, fittings, equipment, finishes, installations and appliances supplied shall be provided subject to the developer's architect's selection, market availability and at the sole discretion of the developer. All areas and other measurements are approximate only and subject to final survey. The Sale and Purchase Agreement embodies all the terms and conditions between the developer and/or the developer's agent which are not embodied in the Sale and Purchase Agreement.

